How To Select And Place Microphones To Give Superior Remote Home And Studio

Microphones play a crucial role in capturing high-quality sound for various audio recording purposes. Whether you are creating music in a home studio or conducting meetings remotely, understanding how to select and place microphones correctly can greatly enhance the audio experience. In this article, we will explore the factors to consider when choosing a microphone and provide tips on where to position them for optimal recording results.

Choosing the Right Microphone

When it comes to selecting a microphone, several factors come into play. The first consideration should be the mic's type, as different types have unique characteristics and applications. The most common types include dynamic, condenser, ribbon, and lavalier microphones.

For home and studio recording, condenser microphones are often the preferred choice due to their sensitivity and accuracy in capturing nuances. They are excellent for capturing vocals, acoustic instruments, and any sound source that requires a detailed and transparent reproduction.

My Micing Method



My Micing Method: HOW TO SELECT AND PLACE MICROPHONES TO GIVE A SUPERIOR REMOTE, HOME, AND STUDIO RECORDING

by Dennis Sands ([Print Replica] Kindle Edition)

★ ★ ★ ★ 4.5 out of 5
Language : English
File size : 32550 KB
Screen Reader : Supported
Print length : 651 pages



Another vital aspect to consider is the microphone's polar pattern, which determines the direction from which it picks up sound. Omnidirectional, cardioid, and figure-eight are some of the commonly used patterns.

For remote home and studio setups, cardioid microphones are a popular choice as they capture sound primarily from the front, minimizing unwanted ambient noise. This makes them ideal for recording voice-overs, podcasts, and instruments within a controlled environment.

Placement Techniques for Superior Recording

Now that you have chosen the appropriate microphone, it's essential to understand how to position it correctly to achieve the best results. Proper microphone placement ensures optimal sound capture and minimizes unwanted noise and distortion.

1. Vocal and Instrument Recording

For vocal recording, position the microphone around six to eight inches away from the singer's mouth. This distance allows the microphone to capture the vocals clearly while minimizing plosive sounds such as "p" and "b."

When recording instruments like guitars or pianos, experiment with different microphone positions to find the sweet spot that captures the instrument's natural resonance. Placing the mic closer to the sound source will result in a more intimate sound, while moving it farther away will capture more room ambience.

2. Remote Meetings and Conferences

To ensure clear communication in remote meetings, it's crucial to position the microphone appropriately. If using a desktop microphone, place it at a distance where it can capture everyone's voice evenly without being too far away.

If using a lavalier microphone, ensure it is positioned correctly on the speaker's clothing, preferably near the chest area. This placement minimizes clothing rustle and ensures a consistent audio level throughout the conversation.

3. Podcasts and Voiceovers

When recording podcasts or voiceovers, a cardioid microphone is ideal due to its directional nature. Position the microphone slightly off-center, aiming it towards the mouth to capture clear and focused vocals.

Consider using a pop filter to reduce plosive sounds and a shock mount to minimize handling noise. Experimenting with microphone placement and distance can help achieve the desired tone and presence for your voice recordings.

Selecting and placing microphones correctly is crucial for achieving superior audio quality in remote home and studio environments. By considering the microphone type, polar pattern, and proper placement techniques, you can capture clear, detailed sound while minimizing unwanted noise. Remember to experiment and adjust according to your specific recording needs to achieve the best results.

My Micing Method



My Micing Method: HOW TO SELECT AND PLACE MICROPHONES TO GIVE A SUPERIOR REMOTE, HOME, AND STUDIO RECORDING

by Dennis Sands ([Print Replica] Kindle Edition)


★ ★ ★ ★ 4.5 out of 5
Language : English
File size : 32550 KB

By Damin Satuly, C.A.S.

Screen Reader : Supported Print length : 651 pages



This is primarily a picture book, with many high-quality images of microphone positioning, that will quickly show the best placement of microphones for almost any instrument. As a result, you will get vastly superior recorded results. It will also help in understanding the functioning and importance of microphones. Your sound, music, and creativity will increase substantially. Taken from both my extensive photo archives of my numerous projects, as well as newly created images, the photos provide easy to understand instruction. If a photo is worth a thousand words, there are millions of words in this book!




Discover the Latest Research Progress in Information Systems Trust - Models and Concepts

Trust plays a vital role in the field of Information Systems (IS). As technology continues to evolve and impact various aspects of our lives,...

Psychopharmacology and Clinical Psychiatry Review for ABPN's **PSYCHIATRY** Certification Exam Vol.2 DSM-5 Edition Michael G. Rayel, MD

Unveiling the Ultimate Guide: Psychopharmacology And Clinical Psychiatry Review for ABPN Psychiatry

Are you fascinated by the intricacies of the human mind? Do you have a burning desire to understand how the brain functions and how it influences our behaviors? If so, then...



Pee Shy To Pee Free: Proven Method To Overcome Bashful Bladder

Do you suffer from pee shyness? The fear and anxiety that arise when you enter a public restroom and find yourself unable to urinate? You are not alone. Many people...



STABILIZATION AND Human Security in Un Peace operations



Stabilization And Human Security In UN Peace Operations: A Comprehensive Analysis of Routledge Research

United Nations (UN) peace operations have been at the forefront of international efforts to maintain peace and security in war-torn countries. These missions aim not only to...


PECULATIVE FUTUR

GN APPROACHES TO GATE CHANGE, FOSTER LIENCE, AND CO-CREATE CITIES WE NEED

JOHANNA HOFF

Design Approaches To Navigate Change, Foster Resilience And Co-Create The Cities

Design plays a crucial role in shaping our cities and how we interact with them. As cities continue to evolve and face challenges such as climate change, rapid urbanization,...



David Jason: My Life - The Remarkable Journey of a British Icon

In the world of British entertainment, few names evoke as much admiration and respect as David Jason. With a career spanning over five decades, this...



SWAMI

VIVEKANANDA

HS LIFE, LEGACY, AND LIBERATIVE ETHICS TO BY RITA D. SHERMA

Theological Ethical And Philosophical: Exploring the Depths of Human Existence

When it comes to understanding the essence of our existence, the realms of theology, ethics, and philosophy offer profound insights. They delve into the fundamental...



Entrepreneur Guide To The New Equity Crowdfunding Rules

Are you an aspiring entrepreneur looking for alternative ways to raise capital for your startup? If so, you might want to explore the world of equity crowdfunding. With the...

