Guide On How To Build And Move Into Shipping Container Homes With Examples Of

Welcome to the ultimate guide on how to build and move into shipping container homes. In recent years, the idea of living in a repurposed shipping container has gained significant popularity. Not only are container homes a sustainable housing solution, but they also offer a unique and modern way of living. In this comprehensive guide, we will take you through the step-by-step process of building your own shipping container home, and we'll showcase some impressive examples to inspire your own project.

1. Planning and Design

Before starting your container home project, careful planning and design considerations are essential. Begin with determining your space requirements, as this will help you choose the right number of containers to work with. Next, think about the layout and flow of your home, taking into account the positioning of doors, windows, and utilities.

When it comes to design, the possibilities are endless. From minimalist and industrial to cozy and contemporary, container homes can be customized to reflect your personal style. Consider working with an architect or a professional team that specializes in container home construction to ensure your design meets both aesthetic and functional needs.

Shipping Container Homes: A Guide on How to Build and Move into Shipping Container Homes with Examples of Plans and Designs

by Martin Meadows (Kindle Edition)



Language	:	English
File size	:	10809 KB
Text-to-Speech	:	Enabled
Screen Reader	:	Supported
Enhanced typesetting	:	Enabled
Print length	:	151 pages
Lending	;	Enabled



2. Sourcing Containers

The next step is sourcing suitable containers for your project. While it is possible to purchase new containers, it is often more cost-effective to opt for used containers in good condition. Search for local suppliers or browse online marketplaces where container sellers are present.

Inspect the containers thoroughly before making a purchase. Ensure they are watertight, structurally sound, and free of contaminants. Look for containers with minimal rust and consider any necessary modifications that need to be made to accommodate your design plan.

3. Preparing the Site

Preparing the site for your container home is crucial for a successful build. Clear the area from any debris, level the ground, and ensure adequate drainage. Consult with local authorities to obtain any necessary permits and adhere to building codes.

Consider installing a foundation system to provide stability and insulation. This can range from a traditional concrete foundation to specialized options like helical

piles or concrete piers. Deciding on the foundation type will depend on factors such as the soil conditions, climate, and your budget.

4. Construction and Modifications

Now comes the exciting part—construction and modifications. Begin by ensuring the containers are properly cleaned and prepared for modifications. Cut out openings for windows, doors, and utilities, following the design plan. Reinforce structural points to maintain the container's integrity.

When it comes to connecting containers, several methods can be used. Welding and bolting connections are common techniques, but other options like flange connections or using intermediate steel members can also be explored. The choice will depend on factors such as structural requirements and the expertise available.

5. Insulation and Interior Design

Insulating your container home is crucial to create a comfortable living environment. Multiple insulation options are available, such as spray foam, rigid foam panels, or natural materials. Consider factors like climate, energy efficiency, and cost-effectiveness when making your choice.

Once the insulation is in place, it's time to move onto interior design. Let your creativity flow and make this space truly your own. From open-plan living areas to modular furniture, the possibilities are endless. Incorporate efficient storage solutions and choose materials that are both durable and aesthetically pleasing.

6. Utilities and Off-Grid Living

As you settle into your new container home, it's essential to address the utilities. Determine the power source for your home, whether it's connecting to the grid or opting for renewable energy solutions like solar power. Plan the plumbing system, including water supply, waste disposal, and rainwater harvesting if desired.

Off-grid living is also a viable option for container homes. By incorporating sustainable technologies, such as composting toilets and graywater recycling systems, you can live self-sufficiently and reduce your environmental footprint.

7. Inspiring Examples

If you're looking for inspiration for your container home project, take a look at some impressive examples below:
















These examples demonstrate the incredible versatility and potential of container homes. Each one showcases a unique approach to design and highlights the endless possibilities when it comes to creating your own container home.

Building and moving into a shipping container home is an exciting and rewarding journey. By following this comprehensive guide and drawing inspiration from reallife examples, you'll be well-equipped to embark on your own container home project.

Remember to plan and design carefully, source suitable containers, prepare the site effectively, construct and modify with precision, insulate for comfort, unleash your creativity with interior design, address utilities and sustainable living options, and find inspiration from existing container home projects.

The world of shipping container homes awaits you. Embrace the unique and sustainable lifestyle that it offers, and start building your dream container home today!



Shipping Container Homes: A Guide on How to Build and Move into Shipping Container Homes with Examples of Plans and Designs

by Martin Meadows (Kindle Edition)

🚖 🚖 🚖 🚖 4 out of 5				
Language	;	English		
File size	;	10809 KB		
Text-to-Speech	;	Enabled		
Screen Reader	:	Supported		
Enhanced typesetting	;	Enabled		
Print length	;	151 pages		
Lending	;	Enabled		




Take the first step to realizing your dream of building and living in your very own Shipping Container Home!

The purpose of this guide is to provide a detailed walk-through of each step of the process of shipping container selection, transport, foundation, utilities, modification, and finishing. In each chapter, one aspect of construction is explored in depth, beginning with the planning process and extending through to the completed home. Included in each chapter are pictures of each stage of construction, providing real-life examples to help put the theory into tangible terms.

Even though this guide is not a manual to building a specific home, it still provides valuable insights you can apply to each step of the building process. Take your

first step by scrolling up and selecting the "Buy Now" button!




Unlock the Secret to Building Unwavering Self Discipline and Achieving Your Fitness Goals

Have you ever wondered how some people seem to effortlessly maintain a consistent exercise routine while you struggle to get yourself off the couch? Building self-discipline...




Master Your Life with the Simple Self Discipline Box Set Bundle

In today's fast-paced world, self-discipline is a valuable skill that can greatly enhance various aspects of your life. Whether you want to achieve your personal goals,...



How To Think Bigger - Expand Your Mind and Achieve Success

Have you ever wondered why some people seem to effortlessly achieve massive success while others continue to struggle? The key lies in their ability to think bigger. When we...




Stop Being Busy Take Break And Get Better Results While Doing Less

Life can sometimes feel like a never-ending race. We're constantly bombarded with tasks, deadlines, and demands from every corner. The pressure to...




Guide On How To Build And Move Into Shipping Container Homes With Examples Of

Welcome to the ultimate guide on how to build and move into shipping container homes. In recent years, the idea of living in a repurposed shipping container has gained...



365 Days With Self-Discipline: Unleashing Your True Potential

: Have you ever wished to unlock your true potential and achieve outstanding success in all areas of your life? If so, self-discipline is your ultimate tool...



The Ultimate Guide to Self Discipline for Writers: Unlocking Your Creative Potential

Writing is an act of passion that requires dedication, focus, and selfdiscipline. It's not uncommon for writers to find themselves struggling with distractions,... Hironori Nakagami Editor Therapeutic Vaccines as Novel Immunotherapy Biological and Clinical Concepts

2 Springer

The Astonishing Connection between Biological and Clinical Concepts: Unveiling the Secrets of Life

Biological and clinical concepts are not separate entities; instead, they intricately intertwine to unlock the mysteries of life itself. From the smallest...