# 10 Stunning Room Designs Ideas for Your Bedroom - Kara Lawrence Reveals Her Secrets



Are you tired of coming home to a plain and boring bedroom? Do you want to transform your bedroom into a stunning oasis of relaxation and comfort? Look no

further! In this article, renowned interior designer Kara Lawrence shares her top 10 room designs ideas that will turn your bedroom into a sanctuary you'll never want to leave.

#### The Power of Colors - Create the Perfect Ambiance

Colors play a crucial role in setting the mood of a room. Kara Lawrence suggests opting for soft and soothing colors like pastel blues, light grays, and pale pinks to create a calming atmosphere in your bedroom. Avoid using vibrant and bold colors as they may disrupt your sleep and relaxation.



### **Room Designs Ideas Bedroom**

by Kara Lawrence (Kindle Edition)

↑ ↑ ↑ ↑ 4.7 out of 5

Language : English

File size : 3499 KB

Text-to-Speech : Enabled

Enhanced typesetting: Enabled

Print length : 38 pages

Lending : Enabled

Screen Reader : Supported



### **Functional Furniture - Maximize Space and Comfort**

When it comes to bedroom furniture, Kara Lawrence advises choosing pieces that are not only visually appealing but also serve a practical purpose. Invest in a comfortable bed with built-in storage compartments, opt for a sleek dresser for organizing your clothes, and consider a nightstand with enough space to hold your essentials.

### **Lighting - Set the Mood with the Right Illumination**

Proper lighting can make a huge difference in any room, especially the bedroom. Lawrence suggests installing a dimmer switch to adjust the brightness according to your needs. Additionally, consider incorporating bedside lamps or wall sconces for soft lighting during the night.

### **Textures and Patterns - Infuse Personality into Your Space**

Adding textures and patterns to your bedroom can instantly elevate the overall aesthetic. Lawrence recommends using textured wallpapers, plush rugs, and patterned curtains to create a sense of warmth and coziness. Experiment with different fabrics and prints to reflect your personal style.

## **Minimalism - Embrace Simplicity and Serenity**

Simplicity is key when it comes to designing a peaceful bedroom. Lawrence suggests decluttering the space and keeping only the essentials. Incorporate minimalistic décor elements such as clean-lined furniture, simple artwork, and neutral color palettes to achieve a serene environment.

## **Natural Elements - Bring the Outdoors In**

Connecting with nature can promote relaxation and rejuvenation. Lawrence advises incorporating natural elements into your bedroom design. Add indoor plants or place a vase with fresh flowers on your dresser. Moreover, consider using wooden furniture to bring an earthy feel to your space.

### **Wall Art - Personalize Your Sanctuary**

Your bedroom should reflect your personality and interests. Lawrence suggests hanging beautiful artwork or photographs on the walls to add a personal touch. Choose pieces that inspire you and create a calming ambiance.

### **Window Treatments - Balance Light and Privacy**

Choosing the right window treatments is essential for achieving both natural light and privacy. Lawrence recommends using curtains or blinds that allow you to control the amount of light entering your bedroom. Opt for blackout curtains if you prefer a darker environment for better sleep.

### **Cosy Corner - Create Your Relaxation Spot**

A cosy corner adds a touch of luxury to your bedroom, providing a dedicated space to unwind. Lawrence suggests incorporating a comfortable armchair or chaise lounge, a side table for your favorite books and beverages, and a soft throw blanket to cozy up with.

#### Romantic Touches - Set the Mood for Love

For those seeking a romantic bedroom design, Lawrence has a few tips. Soft, dim lighting, scented candles, and silk or satin bedding can create a sensual and intimate atmosphere. Don't forget to add a touch of warmth with decorative pillows and elegant draperies.

In , by following these 10 stunning room design ideas by Kara Lawrence, you can effortlessly transform your bedroom into your dream sanctuary. Remember, the key is to create a space that reflects your personality, promotes relaxation, and brings joy every time you step into it.



# **Room Designs Ideas Bedroom**

by Kara Lawrence (Kindle Edition)

★★★★★ 4.7 out of 5
Language : English
File size : 3499 KB
Text-to-Speech : Enabled
Enhanced typesetting : Enabled
Print length : 38 pages
Lending : Enabled
Screen Reader : Supported

It might be tempting to buy the biggest bed possible to feather a luxurious nest. But doing this in a small space tends to cause a more cramped feel. Instead, choose a bed with small stature that won't choke the room, such as an iron bed with a see-through headboard and footboard. Or pick a bed with no footboard at all, such as a platform or storage bed. Doing so will keep the middle of your room open, making it feel larger.

Go for It

There are two ways to organize a small bedroom: You can make it dark and cozy with saturated berry reds or chocolate browns. Or, you can boost daylight with barely dressed windows and a light-bouncing color on the wall, such as cloud white or sunshine yellow. Either way, don't take a weak approach. You can be bold in a small space without risking too much money or effort.

Sneak In Storage

When decorating small bedrooms, every square inch is potential storage. Sure, you can stash sweater boxes under the bed, but if you boost the bed frame on blocks and add a voluminous skirt, you can hide a set of luggage under there. Place a storage ottoman under the window to hold extra bedding. Use a chest as a bedside table to gain drawer space. When it comes to organizing a small bedroom, make the most of your closet with an organizer system. And look for wall space where you can hang a bookshelf.

Seize Opportunities in a Small Bedroom

Look for ways to make your small bedroom special. Decorate a bedroom with punchy fabrics and expressive patterns. Choose interesting lighting, such as a charming chandelier or sculptural table lamps. For a small bedroom idea that

makes a statement, try an unusual headboard: Pick one that is extra tall, brightly upholstered, or curvy. And use artwork to show off your personality. It doesn't have to be pricey -- framed snapshots will do. Remember, this is the most personal space in your home, so decorate a bedroom with what makes you happy.

Let it Shine

You may want to rethink your black-out window treatments. Embrace natural light, which will help a small bedroom feel light and airy. Layer drapes and light-blocking shades for style and optimal light control.

Think Tall

Here's a small bedroom idea with staying power: Hang window treatments closer to the ceiling to make a room feel taller. Don't believe us? Have a partner hold up curtains to give it a try. It's amazing to see the instant change such a small fix can make.

Raise The Roof

Decorating a small bedroom can get extra tricky with odd nooks and corners. Use light, crisp colors to combat unique features like lower ceilings. Bright whites look luxe in any sized room, and even turn this slanted-ceiling kids' room into a spacious play zone.

Bedside Manners

Be smart about storage when decorating a small bedroom. Employ a nightstand with drawers and shelves and install a floating shelf above for extra storage in a small bedroom. Consider room organizers for small rooms for maximum clutter control.

Soft Edges


When decorating a small bedroom, go for furniture with rounded edges. It will take up less floor space and help widen walkways. Half-circle nightstands and rounded ottomans with hidden storage compartments are the perfect small bedroom accessory.

Boho Chic

Small room decorating doesn't have to be difficult. Our best advice on how to organize a small bedroom? Add one piece of drama. In this bedroom, a suzani patterned tapestry serves as an eye-catching headboard. Pair it was other boho accessories to tie the whole room together.


Layers of Style

You may need to defy convention when it comes to design ideas for small bedrooms. Specifically, get creative with the furniture layout! In this room, the bed slightly overlaps the two windows, but the placement provides ample walkways. Just be sure to move furniture several inches away from the window to make room for blinds and curtains.



# Effective Anger Management For Parents To Help You Keep Your Cool When Your

Being a parent can be one of life's most rewarding experiences, but it can also be incredibly challenging. There are moments when frustration and stress can build up,...




# **Toxic Magnetism: How And Why Empaths Attract Narcissists**

Empaths, individuals characterized by their heightened sensitivity and deep emotional capacity, often find themselves in relationships with narcissists. The puzzle of...




# **Anger Management For Parents: Find Peace for a Harmonious Family**

Parenting can be a beautiful journey filled with joy, love, and fulfillment. However, it can also have its fair share of challenges and frustrations. It's not uncommon for...




# As An Manual: The Ultimate Guide to Mastering the Art of Living

Are you searching for the key to unlocking happiness, success, and fulfillment in your life? Look no further than the...




# The Untold Story: The Integrity of Pipelines Transporting Hydrocarbons

In the ever-advancing world of energy transportation, pipelines play a crucial role in the safe and efficient delivery of...




# Wedding on the Riviera: Unveiling the Magic of Romance

The Riviera – a paradise of sun-kissed beaches, breathtaking coastal views, and glamorous cities. It is a haven where luxury merges with beauty, and dreams come...



# Practical RF Amplifier Design and Performance Optimization with SPICE and Load

In the world of electronics, RF amplifiers play a crucial role in various applications, ranging from wireless communication systems to radar systems. Designing and...



# Egg Harbor City Images Of America: Explore the Fascinating Past of this Historic Town

Experience the allure of Egg Harbor City, a charming town in Atlantic County, New Jersey, through a captivating collection of historical images. This article takes you on a...

room design ideas bedroom

room design ideas for small bedroom

bedroom room decorating ideas

room design ideas for bedroom pinterest

room decorating ideas small bedroom

bedroom ideas room designs